

RAFIX 22 FS⁺, keylock switch, round collar, frontring slate gray, 1 x 90°, shape L, latching, key removal position 0

DISCONTINUED



fields of application

- > Measurement-control-regulation
- > Electrical engineering
- > Mechanical and system engineering
- > Vehicle construction
- > Handheld terminals
- Industrial robots

special features

- > Key switch standard
- Low installation depth 9.2 mm (PCB) or 27 mm (QC)
- Connection types: printed circuit board connection (PCB) or plug-in connection (QC)
- PCB switching elements minimize mounting errors
- Switching elements with silver contacts (max. 250 V/4 A) or gold contacts (max. 35 V/100 mA)
- Design adaptation through different front ring variations
- > Degree of protection: IP 65 at the front
- > Two collar shapes: round and square



description

RAFIX control devices are defined at RAFI as modular elements, consisting of an actuating element, if necessary a coupling and an individual contact or lighting unit.

Actuating elements (such as pushbuttons, emergency stop actuators, etc.) have the intended tactility, reset and function only when assembled with the appropriate switching elements.

The locking systems we use have been created by reputable lock manufacturers in accordance with the DIN EN 1303 standard. They are open, mechanical systems that require occasional maintenance by the operator depending on the ambient conditions.

Further locking positions or functions are available on request.

technical data

>	general
---	---------

-	
Disassembly possible no	
Scope of delivery 2 k	eys
Front ring color slat	te gray
Collar shape rou	nd
Operating temperature, min25	°C
Operating temperature, max. 70	°C

direct links

> RAFI eCatalog

The information in this data sheet only contains general descriptions and / or performance features, which may not apply precisely as described to the respective application, and which my change due to further product enhancements. The technical data, illustrations and other information about our products are the mere results of individual technical testing. These descriptions and other product features are only binding if they expressly agreed upon at the time of the conclusion of a binding contract. In all other cases, we reserve the right to make technical changes as well as changes of availability. Pictures and other graphic illustrations are approximations only. All product names may be trademarks or brand names of the RAFI Group or any other sub-supplier of RAFI. The use of such by any third parties for their own purposes may infringe the rights of the respective entity holding those rights. **date**: Jul 22, 2024 **page**: 1/5

RAFI GmbH & Co. KG

1.30.255.201/0700



	Storage temperature, min.	-40 °C
	Storage temperature, max.	80 °C
	illuminated	No
	Packaging	Box
	Packaging unit	2 pcs.
	net weight	20.6 g
	Operating life	50,000 cycles
	B10	65,000 cycles
	Degree of protection, front side,	IP65
	according to DIN EN 60529	
	UL Enclosure Type Rating front	type 1
	side	type 4X indoor
	Environment resistance	IEC 60068-2-14
		IEC 60068-2-30
		IEC 60068-2-33
		IEC 60068-2-78
	Salt-spray resistance according to standard	IEC 60068-2-11
	MOQ order	10 pcs.
	RoHS compliant	Yes
	REACH compliant	Yes
>	REACH compliant mounting diameters	Yes
>		Yes 29.8 mm
>	mounting diameters	
>	mounting diameters Outside dimension, length	29.8 mm
>	mounting diameters Outside dimension, length Outside dimension, width	29.8 mm 29.8 mm
>	mounting diameters Outside dimension, length Outside dimension, width Outside dimension, height	29.8 mm 29.8 mm 33.8 mm
>	mounting diameters Outside dimension, length Outside dimension, width Outside dimension, height Mounting hole	29.8 mm 29.8 mm 33.8 mm 22.3 mm
>	mounting diameters Outside dimension, length Outside dimension, width Outside dimension, height Mounting hole Mounting depth	29.8 mm 29.8 mm 33.8 mm 22.3 mm 9.2 mm
>	mounting diameters Outside dimension, length Outside dimension, width Outside dimension, height Mounting hole Mounting depth Installation height	29.8 mm 29.8 mm 33.8 mm 22.3 mm 9.2 mm 25.2 mm
>	mounting diameters Outside dimension, length Outside dimension, width Outside dimension, height Mounting hole Mounting depth Installation height Grid, min.	29.8 mm 29.8 mm 33.8 mm 22.3 mm 9.2 mm 25.2 mm 30 x 30 mm
	mounting diameters Outside dimension, length Outside dimension, width Outside dimension, height Mounting hole Mounting depth Installation height Grid, min. Collar dimension	29.8 mm 29.8 mm 33.8 mm 22.3 mm 9.2 mm 25.2 mm 30 x 30 mm
	mounting diameters Outside dimension, length Outside dimension, width Outside dimension, height Mounting hole Mounting depth Installation height Grid, min. Collar dimension mechanical data	29.8 mm 29.8 mm 33.8 mm 22.3 mm 9.2 mm 25.2 mm 30 x 30 mm Ø 29,8 mm
	mounting diameters Outside dimension, length Outside dimension, width Outside dimension, height Mounting hole Mounting depth Installation height Grid, min. Collar dimension mechanical data Actuation function	29.8 mm 29.8 mm 33.8 mm 22.3 mm 9.2 mm 25.2 mm 30 x 30 mm ø 29,8 mm
	mounting diameters Outside dimension, length Outside dimension, width Outside dimension, height Mounting hole Mounting depth Installation height Grid, min. Collar dimension mechanical data Actuation function Operating torque, max.	29.8 mm 29.8 mm 33.8 mm 22.3 mm 9.2 mm 25.2 mm 30 x 30 mm ø 29,8 mm latching 1.3 Nm
	mounting diameters Outside dimension, length Outside dimension, width Outside dimension, height Mounting hole Mounting depth Installation height Grid, min. Collar dimension mechanical data Actuation function Operating torque, max. Locking position	29.8 mm 29.8 mm 33.8 mm 22.3 mm 9.2 mm 25.2 mm 30 x 30 mm ø 29,8 mm latching 1.3 Nm 1
	mounting diameters Outside dimension, length Outside dimension, width Outside dimension, height Mounting hole Mounting depth Installation height Grid, min. Collar dimension mechanical data Actuation function Operating torque, max. Locking position	29.8 mm 29.8 mm 33.8 mm 22.3 mm 9.2 mm 25.2 mm 30 x 30 mm ø 29,8 mm latching 1.3 Nm 1 0
	mounting diameters Outside dimension, length Outside dimension, width Outside dimension, height Mounting hole Mounting depth Installation height Grid, min. Collar dimension mechanical data Actuation function Operating torque, max. Locking position Key removal position Rotating angle	29.8 mm 29.8 mm 33.8 mm 22.3 mm 9.2 mm 25.2 mm 30 x 30 mm ø 29,8 mm latching 1.3 Nm 1 0 1 x 90°, shape L

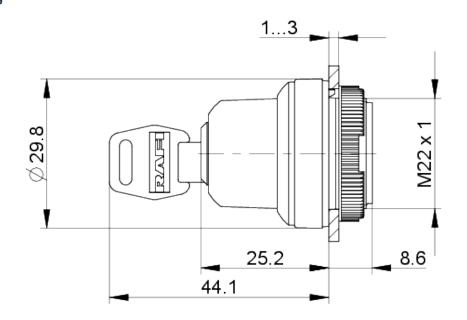
RAFI GmbH & Co. KG



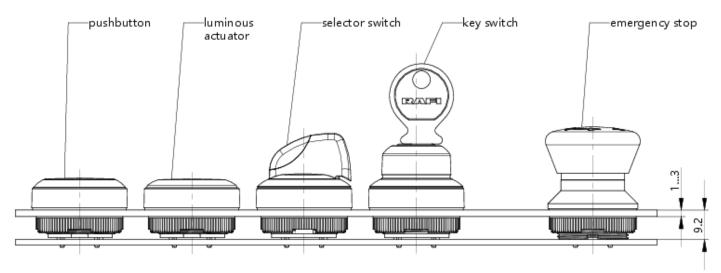


drawings

Dimensioned drawing



System drawing



The information in this data sheet only contains general descriptions and / or performance features, which may not apply precisely as described to the respective application, and which my change due to further product enhancements. The technical data, illustrations and other information about our products are the mere results of individual technical testing. These descriptions and other product features are only binding if they expressly agreed upon at the time of the conclusion of a binding contract. In all other cases, we reserve the right to make technical changes as well as changes of availability. Pictures and other graphic illustrations are approximations only. All product names may be trademarks or brand names of the RAFI Group or any other sub-supplier of RAFI. The use of such by any third parties for their own purposes may infringe the rights of the respective entity holding those rights. **date**: Jul 22, 2024 **page**: 3/5

RAFI GmbH & Co. KG

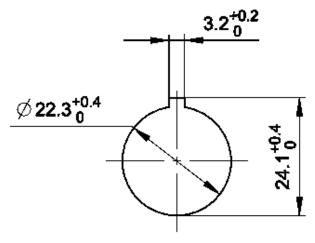
1.30.255.201/0700



System drawing



Mounting hole drawing



acc. to IEC 60947-5-1

The information in this data sheet only contains general descriptions and / or performance features, which may not apply precisely as described to the respective application, and which my change due to further product enhancements. The technical data, illustrations and other information about our products are the mere results of individual technical testing. These descriptions and other product features are only binding if they expressly agreed upon at the time of the conclusion of a binding contract. In all other cases, we reserve the right to make technical changes as well as changes of availability. Pictures and other graphic illustrations are approximations only. All product names may be trademarks or brand names of the RAFI Group or any other sub-supplier of RAFI. The use of such by any third parties for their own purposes may infringe the rights of the respective entity holding those rights. **date**: Jul 22, 2024 **page**: 4/5

RAFI GmbH & Co. KG





front panel drawing



The information in this data sheet only contains general descriptions and / or performance features, which may not apply precisely as described to the respective application, and which my change due to further product enhancements. The technical data, illustrations and other information about our products are the mere results of individual technical testing. These descriptions and other product features are only binding if they expressly agreed upon at the time of the conclusion of a binding contract. In all other cases, we reserve the right to make technical changes as well as changes of availability. Pictures and other graphic illustrations are approximations only. All product names may be trademarks or brand names of the RAFI Group or any other sub-supplier of RAFI. The use of such by any third parties for their own purposes may infringe the rights of the respective entity holding those rights. **date**: Jul 22, 2024 **page**: 5/5

RAFI GmbH & Co. KG