

# RAFIX 22 FS<sup>+</sup>, illuminated pushbutton, protruding bezel, square collar, momentary contact function, frontring metallic silver, bezel red



#### fields of application

- > Measurement-control-regulation
- > Electrical engineering
- Mechanical and system engineering
- > Vehicle construction
- > Handheld terminals
- > Industrial robots

#### special features

- > Illuminated pushbutton, panel illumination with SMT LED
- > Low installation depth 9.2 mm (PCB) or 27 mm (QC)
- Special tactile feedback
- > Ideal for operation with gloves
- > Connection types: printed circuit board connection (PCB) or plug-in connection
- > PCB switching elements minimize assembly errors
- > Switching elements with silver contacts (max. 250 V/4 A) or gold contacts (max. 35 V/100 mA)
- > The tactile switch adapter allows MICON 5 tactile switches to be used as switching elements
- > Design adaptation by different front ring variations
- > Degree of protection: IP 65 at the front
- > Two collar shapes: round and square











## description

RAFIX control devices are defined at RAFI as modular elements, consisting of an actuating element, if necessary a coupling and an individual contact or lighting unit.

Actuating elements (such as pushbuttons, emergency stop actuators, etc.) have the intended tactility, reset and function only when assembled with the appropriate switching elements.

Pushbutton with translucent bezel. In combination with a corresponding switching element, the bezel can be fully illuminated.

### technical data

### > general

Disassembly possible nο Bezel color red

Property of bezel / mushroom translucent

The information in this data sheet only contains general descriptions and / or performance features, which may not apply precisely as described to the respective application, and which my change due to further product enhancements. The technical data, illustrations and other information about our products are the mere results of individual technical testing. These descriptions and other product features are only binding if they expressly agreed upon at the time of the conclusion of a binding contract. In all other cases, we reserve the right to make technical changes as well as changes of availability. Pictures and other graphic illustrations are approximations only. All product names may be trademarks or brand names of the RAFI Group or any other sub-supplier of RAFI. The use of such by any third parties for their own

purposes may infringe the rights of the respective entity holding those rights. date: Feb 19, 2025 page: 1/5

RAFI GmbH & Co. KG

Ravensburger Str. 128-134 88276 Berg / Ravensburg Germany www.rafi-group.com info.headquarters@rafi-group.com Packaging unit

### 1.30.270.271/2300



Front ring color metallic silver

Collar shape square

Operating temperature, min. -25 °C

Operating temperature, max. 70 °C
Storage temperature, min. -40 °C
Storage temperature, max. 80 °C
illuminated Yes
Packaging Box

Operating life 1,000,000 cycles B10 1,300,000 cycles

Degree of protection, front side,

according to DIN EN 60529

UL Enclosure Type Rating front type 1

side type 4X indoor

Environment resistance IEC 60068-2-14

IEC 60068-2-30 IEC 60068-2-33

10 pcs.

**IP65** 

IEC 60068-2-78 IEC 60068-2-11

Salt-spray resistance according to

standard

MOQ order 10 pcs.

RoHS compliant Yes

REACH compliant Yes

> mounting diameters

Outside dimension, length 29.8 mm Outside dimension, width 29.8 mm Outside dimension, height 21.6 mm Mounting hole 22.3 mm Mounting depth 9.2 mm Installation height 12.9 mm 30 x 30 mm Grid, min. Collar dimension 29,8 x 29,8 mm

> mechanical data

Actuation function momentary contact function

Operating force, max. 100 N Operating travel, max. 4 mm

Fixing Threaded ring

Threaded ring torque, max. 1.2 Nm

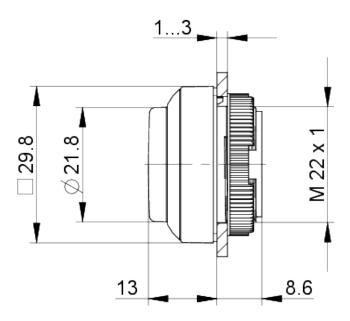
direct links

> RAFI eCatalog

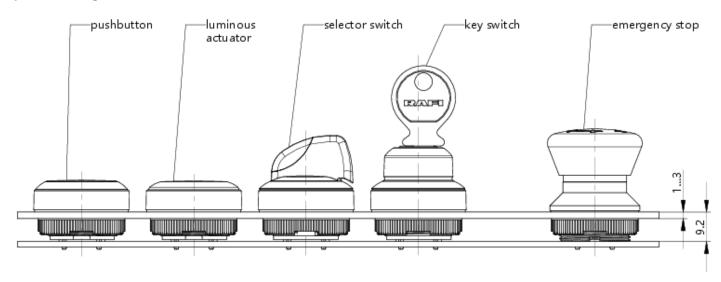


### drawings

### **Dimensioned drawing**

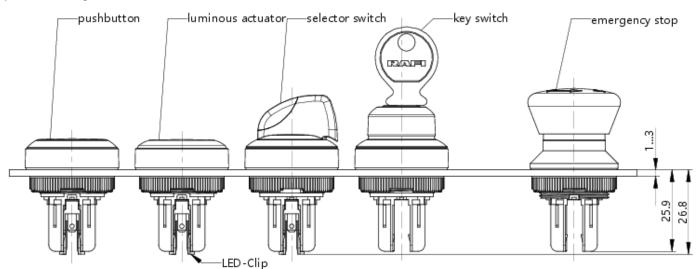


### System drawing

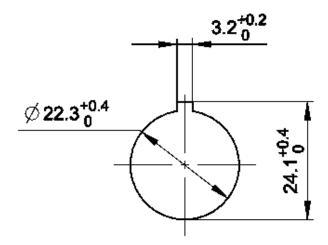




### System drawing



### Mounting hole drawing



acc. to IEC 60947-5-1

www.rafi-group.com, info.headquarters@rafi-group.com

RAFI GmbH & Co. KG



#### front panel drawing

