

# RAFIX 22 FS<sup>+</sup>, illuminated selector switch, round collar, frontring slate gray, 1 x 90°, shape L, latching, illuminable



### fields of application

- > Measurement-control-regulation
- > Electrical engineering
- > Mechanical and system engineering
- > Vehicle construction
- > Handheld terminals
- > Industrial robots

#### special features

- Illumination of the rotary handle marking with SMT LED
- Colored illumination with colored LEDs possible
- Low installation depth 9.2 mm (PCB) or 27 mm (QC)
- Connection types: printed circuit board connection (PCB) or plug-in connection (QC)
- PCB switching elements minimize mounting errors
- Switching elements with silver contacts (max. 250 V/4 A) or gold contacts (max. 35 V/100 mA)
- Design adaptation through different front ring variations
- > Degree of protection: IP 65 at the front
- > Two collar shapes: round and square



# description

RAFIX control devices are defined at RAFI as modular elements, consisting of an actuating element, if necessary a coupling and an individual contact or lighting unit.

Actuating elements (such as pushbuttons, emergency stop actuators, etc.) have the intended tactility, reset and function only when assembled with the appropriate switching elements.

The translucent handle marking can be illuminated if combined with a corresponding switching element.

For colored illumination of the handle marking, please use colored LEDs.

## technical data

#### > general

0		allow and the los
Disassembly possible	no	direct links
Front ring color	slate gray	> RAFI eCatalog
Collar shape	round	
Operating temperature, min.	-25 °C	

The information in this data sheet only contains general descriptions and / or performance features, which may not apply precisely as described to the respective application, and which my change due to further product enhancements. The technical data, illustrations and other information about our products are the mere results of individual technical testing. These descriptions and other product features are only binding if they expressly agreed upon at the time of the conclusion of a binding contract. In all other cases, we reserve the right to make technical changes as well as changes of availability. Pictures and other graphic illustrations are approximations only. All product names may be trademarks or brand names of the RAFI Group or any other sub-supplier of RAFI. The use of such by any third parties for their own purposes may infringe the rights of the respective entity holding those rights. **date**: Apr 30, 2024 **page**: 1/5

#### RAFI GmbH & Co. KG

>

>

# 1.30.272.101/2207



Operating temperature, max.	70 °C
Storage temperature, min.	-40 °C
Storage temperature, max.	80 °C
illuminated	Yes
Packaging	Box
Packaging unit	10 pcs.
net weight	10 g
Operating life	300,000 cycles
B10	390,000 cycles
Degree of protection, front side, according to DIN EN 60529	IP65
UL Enclosure Type Rating front	type 1
side	type 4X indoor
Environment resistance	IEC 60068-2-14
	IEC 60068-2-30
	IEC 60068-2-33
	IEC 60068-2-78
Salt-spray resistance according to standard	IEC 60068-2-11
MOQ order	10 pcs.
MOQ order RoHS compliant	10 pcs. Yes
RoHS compliant	Yes
RoHS compliant REACH compliant	Yes
RoHS compliant REACH compliant mounting diameters	Yes Yes
RoHS compliant REACH compliant <b>mounting diameters</b> Outside dimension, length	Yes Yes 29.8 mm
RoHS compliant REACH compliant <b>mounting diameters</b> Outside dimension, length Outside dimension, width	Yes Yes 29.8 mm 29.8 mm
RoHS compliant REACH compliant <b>mounting diameters</b> Outside dimension, length Outside dimension, width Outside dimension, height	Yes Yes 29.8 mm 29.8 mm 32.4 mm
RoHS compliant REACH compliant <b>mounting diameters</b> Outside dimension, length Outside dimension, width Outside dimension, height Mounting hole	Yes Yes 29.8 mm 29.8 mm 32.4 mm 22.3 mm
RoHS compliant REACH compliant <b>mounting diameters</b> Outside dimension, length Outside dimension, width Outside dimension, height Mounting hole Mounting depth	Yes Yes 29.8 mm 29.8 mm 32.4 mm 22.3 mm 9.2 mm
RoHS compliant REACH compliant <b>mounting diameters</b> Outside dimension, length Outside dimension, width Outside dimension, height Mounting hole Mounting depth Installation height	Yes Yes 29.8 mm 29.8 mm 32.4 mm 22.3 mm 9.2 mm 22.24 mm
RoHS compliant REACH compliant <b>mounting diameters</b> Outside dimension, length Outside dimension, width Outside dimension, height Mounting hole Mounting depth Installation height Grid, min.	Yes Yes 29.8 mm 29.8 mm 32.4 mm 22.3 mm 9.2 mm 22.24 mm 30 x 30 mm
RoHS compliant REACH compliant <b>mounting diameters</b> Outside dimension, length Outside dimension, width Outside dimension, height Mounting hole Mounting depth Installation height Grid, min. Collar dimension	Yes Yes 29.8 mm 29.8 mm 32.4 mm 22.3 mm 9.2 mm 22.24 mm 30 x 30 mm
RoHS compliant REACH compliant <b>mounting diameters</b> Outside dimension, length Outside dimension, width Outside dimension, height Mounting hole Mounting depth Installation height Grid, min. Collar dimension <b>mechanical data</b>	Yes Yes 29.8 mm 29.8 mm 32.4 mm 22.3 mm 9.2 mm 22.24 mm 30 x 30 mm Ø 29,8 mm
RoHS compliant REACH compliant <b>mounting diameters</b> Outside dimension, length Outside dimension, width Outside dimension, height Mounting hole Mounting depth Installation height Grid, min. Collar dimension <b>mechanical data</b> Actuation function	Yes Yes 29.8 mm 29.8 mm 32.4 mm 22.3 mm 9.2 mm 22.24 mm 30 x 30 mm ø 29,8 mm
RoHS compliant REACH compliant <b>mounting diameters</b> Outside dimension, length Outside dimension, width Outside dimension, width Outside dimension, height Mounting hole Mounting depth Installation height Grid, min. Collar dimension <b>mechanical data</b> Actuation function Operating torque, max.	Yes Yes 29.8 mm 29.8 mm 32.4 mm 22.3 mm 9.2 mm 22.24 mm 30 x 30 mm ø 29,8 mm latching 1.5 Nm
RoHS compliant REACH compliant <b>mounting diameters</b> Outside dimension, length Outside dimension, width Outside dimension, width Outside dimension, height Mounting hole Mounting depth Installation height Grid, min. Collar dimension <b>mechanical data</b> Actuation function Operating torque, max. Rotating angle	Yes Yes 29.8 mm 29.8 mm 32.4 mm 22.3 mm 9.2 mm 22.24 mm 30 x 30 mm ø 29,8 mm latching 1.5 Nm 1 x 90°, shape L

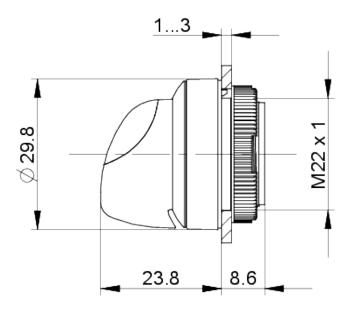
#### RAFI GmbH & Co. KG



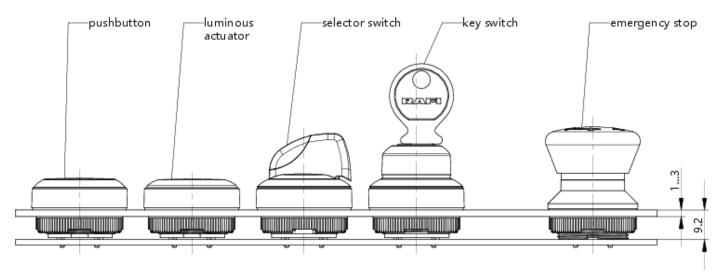


# drawings

#### **Dimensioned drawing**



#### System drawing



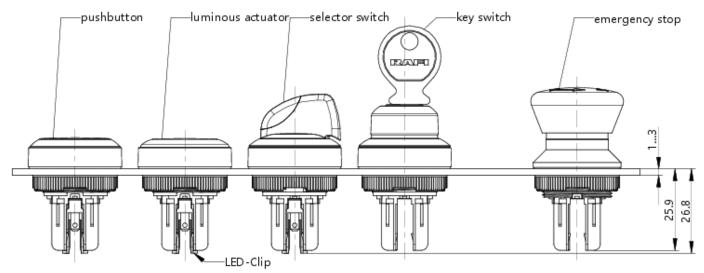
The information in this data sheet only contains general descriptions and / or performance features, which may not apply precisely as described to the respective application, and which my change due to further product enhancements. The technical data, illustrations and other information about our products are the mere results of individual technical testing. These descriptions and other product features are only binding if they expressly agreed upon at the time of the conclusion of a binding contract. In all other cases, we reserve the right to make technical changes as well as changes of availability. Pictures and other graphic illustrations are approximations only. All product names may be trademarks or brand names of the RAFI Group or any other sub-supplier of RAFI. The use of such by any third parties for their own purposes may infringe the rights of the respective entity holding those rights. **date**: Apr 30, 2024 **page**: 3/5

#### RAFI GmbH & Co. KG

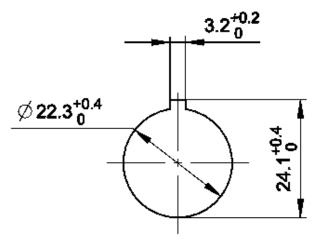
1.30.272.101/2207



#### System drawing



Mounting hole drawing



acc. to IEC 60947-5-1

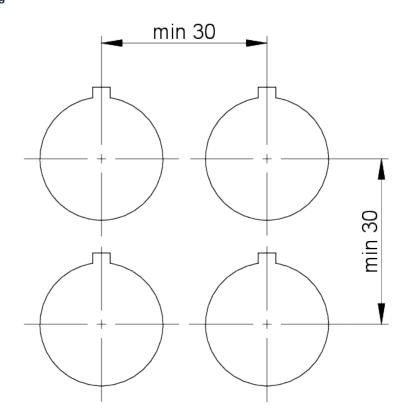
The information in this data sheet only contains general descriptions and / or performance features, which may not apply precisely as described to the respective application, and which my change due to further product enhancements. The technical data, illustrations and other information about our products are the mere results of individual technical testing. These descriptions and other product features are only binding if they expressly agreed upon at the time of the conclusion of a binding contract. In all other cases, we reserve the right to make technical changes as well as changes of availability. Pictures and other graphic illustrations are approximations only. All product names may be trademarks or brand names of the RAFI Group or any other sub-supplier of RAFI. The use of such by any third parties for their own purposes may infringe the rights of the respective entity holding those rights. **date**: Apr 30, 2024 **page**: 4/5

#### RAFI GmbH & Co. KG





#### front panel drawing



The information in this data sheet only contains general descriptions and / or performance features, which may not apply precisely as described to the respective application, and which my change due to further product enhancements. The technical data, illustrations and other information about our products are the mere results of individual technical testing. These descriptions and other product features are only binding if they expressly agreed upon at the time of the conclusion of a binding contract. In all other cases, we reserve the right to make technical changes as well as changes of availability. Pictures and other graphic illustrations are approximations only. All product names may be trademarks or brand names of the RAFI Group or any other sub-supplier of RAFI. The use of such by any third parties for their own purposes may infringe the rights of the respective entity holding those rights. **date**: Apr 30, 2024 **page**: 5/5

#### RAFI GmbH & Co. KG