

RAFIX 22 FS⁺, illuminated selector switch, round collar, frontring green, 1 x 90°, 1 x 40°, momentary contact function / latching, illuminable



fields of application

- > Measurement-control-regulation
- > Electrical engineering
- Mechanical and system engineering
- > Vehicle construction
- > Handheld terminals
- > Industrial robots

special features

- > Illumination of the rotary handle marking with SMT LED
- > Colored illumination with colored LEDs possible
- > Low installation depth 9.2 mm (PCB) or 27 mm (QC)
- > Connection types: printed circuit board connection (PCB) or plug-in connection
- > PCB switching elements minimize mounting errors
- > Switching elements with silver contacts (max. 250 V/4 A) or gold contacts (max. 35 V/100 mA)
- > Design adaptation through different front ring variations
- > Degree of protection: IP 65 at the front
- > Two collar shapes: round and square











description

RAFIX control devices are defined at RAFI as modular elements, consisting of an actuating element, if necessary a coupling and an individual contact or lighting unit.

Actuating elements (such as pushbuttons, emergency stop actuators, etc.) have the intended tactility, reset and function only when assembled with the appropriate switching elements.

The translucent handle marking can be illuminated if combined with a corresponding switching element.

For colored illumination of the handle marking, please use colored LEDs.

technical data

> general

Disassembly possible Front ring color green Collar shape round

The information in this data sheet only contains general descriptions and / or performance features, which may not apply precisely as described to the respective application, and which my change due to further product enhancements. The technical data, illustrations and other information about our products are the mere results of individual technical testing. These descriptions and other product features are only binding if they expressly agreed upon at the time of the conclusion of a binding contract. In all other cases, we reserve the right to make technical changes as well as changes of availability. Pictures and other graphic illustrations are approximations only. All product names may be trademarks or brand names of the RAFI Group or any other sub-supplier of RAFI. The use of such by any third parties for their own purposes may infringe the rights of the respective entity holding those rights. date: May 17, 2024 page: 1/5

RAFI GmbH & Co. KG



Operating temperature, min. -25 °C

Operating temperature, max. 70 °C -40 °C Storage temperature, min.

Storage temperature, max. 80 °C illuminated Yes Packaging Box

Operating life 300,000 cycles B10 390,000 cycles

IP65

IEC 60068-2-78

IEC 60068-2-11

Degree of protection, front side,

according to DIN EN 60529

UL Enclosure Type Rating front type 1

side type 4X indoor Environment resistance IEC 60068-2-14 IEC 60068-2-30 IEC 60068-2-33

Salt-spray resistance according to

standard

RoHS compliant Yes REACH compliant Yes

mounting diameters

Outside dimension, length 29.8 mm Outside dimension, width 29.8 mm Outside dimension, height 32.4 mm Mounting hole 22.3 mm Mounting depth 9.2 mm Installation height 22.24 mm Grid, min. 30 x 30 mm ø 29,8 mm Collar dimension

mechanical data

Actuation function momentary contact function / latching

1.5 Nm Operating torque, max.

1 x 90°, 1 x 40° Rotating angle Fixing Threaded ring

Threaded ring torque, max. 1.2 Nm direct links

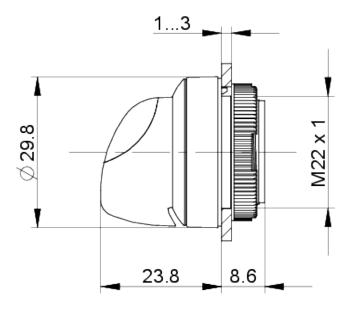
> RAFI eCatalog

info.headquarters@rafi-group.com

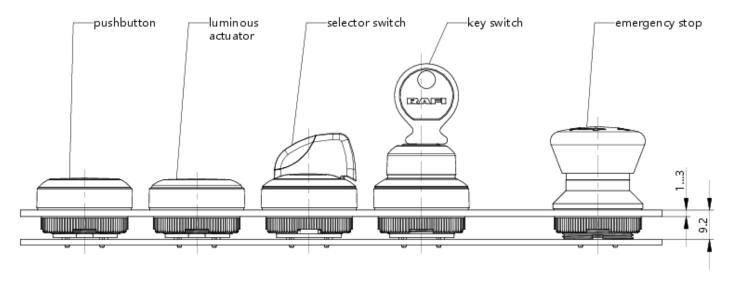


drawings

Dimensioned drawing

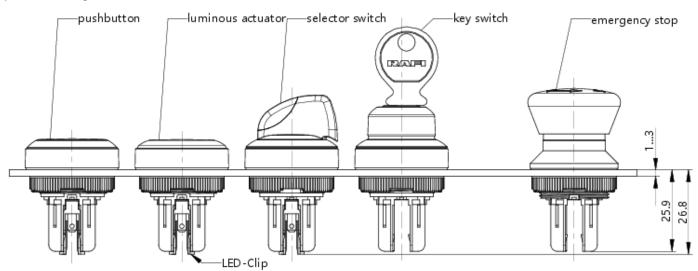


System drawing

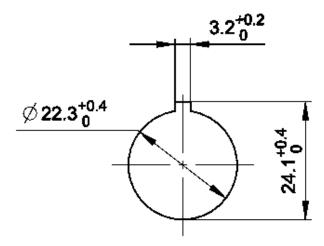




System drawing



Mounting hole drawing



acc. to IEC 60947-5-1

RAFI GmbH & Co. KG



front panel drawing

