

MICON 5, spot illumination plunger 14.5 mm, mechanical stop limit, GH 9.55 mm, corner illumination



fields of application

- > Measurement-control-regulation
- > Mechanical and system engineering
- > Automotive
- > Signalling systems
- > Vehicle construction
- > Handheld terminals

description

The wide selection of standard plungers in different shapes and colors guarantees a versatile range of applications for the MICON 5 tactile switch.

technical data

>	general		
	illuminated	Yes	direct links
	Luminous elements	corner illumination	> RAFI eCatalog
	Packaging unit	100 pcs.	
	net weight	0.9 g	
	MOQ order	100 pcs.	
	RoHS compliant	Yes	
	REACH compliant	Yes	
>	mounting diameters		
	Outside dimension, length	8.7 mm	
	Outside dimension, width	14.5 mm	
	Outside dimension, height	14.5 mm	
	Plunger length L	6.2 mm	
	Support height A	3.35 mm	
	Total height GH	9.55 mm	

RAFI GmbH & Co. KG

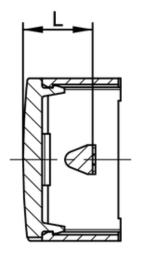
Ravensburger Str. 128-134 88276 Berg / Ravensburg Germany www.rafi-group.com, info.headquarters@rafi-group.com technical data sheet

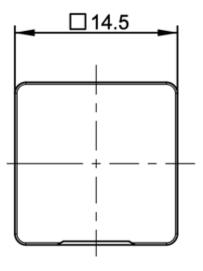




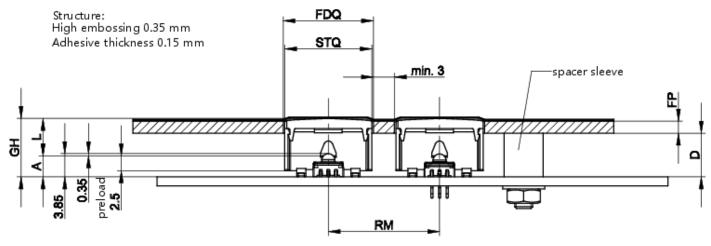
drawings

Dimensioned drawing





System drawing



GH=A+L

The information in this data sheet only contains general descriptions and / or performance features, which may not apply precisely as described to the respective application, and which my change due to further product enhancements. The technical data, illustrations and other information about our products are the mere results of individual technical testing. These descriptions and other product features are only binding if they expressly agreed upon at the time of the conclusion of a binding contract. In all other cases, we reserve the right to make technical changes as well as changes of availability. Pictures and other graphic illustrations are approximations only. All product names may be trademarks or brand names of the RAFI Group or any other sub-supplier of RAFI. The use of such by any third parties for their own purposes may infringe the rights of the respective entity holding those rights. **date**: Dec 23, 2024 **page**: 2/3

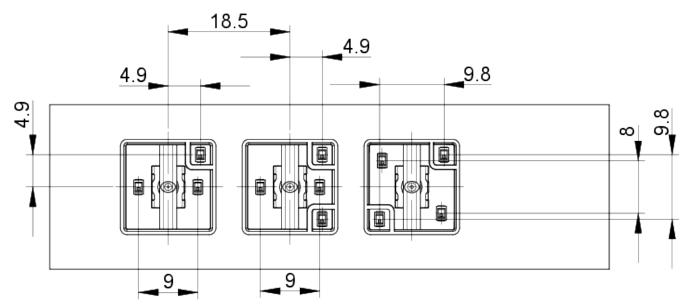
RAFI GmbH & Co. KG

Ravensburger Str. 128-134 88276 Berg / Ravensburg Germany www.rafi-group.com, info.headquarters@rafi-group.com technical data sheet

5.05.512.009/2200



PCB drawing



The information in this data sheet only contains general descriptions and / or performance features, which may not apply precisely as described to the respective application, and which my change due to further product enhancements. The technical data, illustrations and other information about our products are the mere results of individual technical testing. These descriptions and other product features are only binding if they expressly agreed upon at the time of the conclusion of a binding contract. In all other cases, we reserve the right to make technical changes as well as changes of availability. Pictures and other graphic illustrations are approximations only. All product names may be trademarks or brand names of the RAFI Group or any other sub-supplier of RAFI. The use of such by any third parties for their own purposes may infringe the rights of the respective entity holding those rights. **date**: Dec 23, 2024 **page**: 3/3

RAFI GmbH & Co. KG

Ravensburger Str. 128-134 88276 Berg / Ravensburg Germany www.rafi-group.com, info.headquarters@rafi-group.com